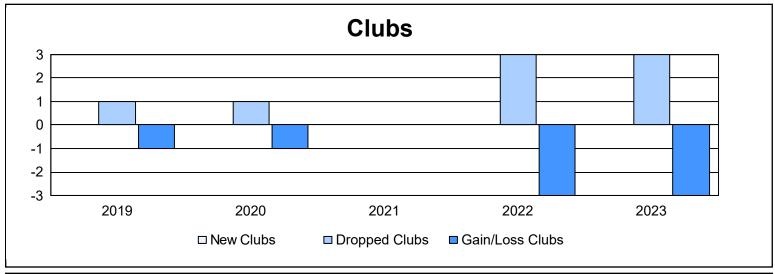
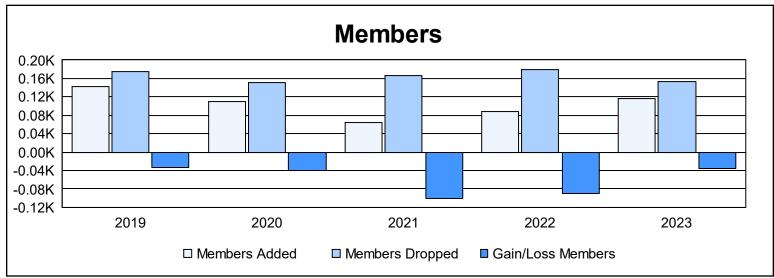
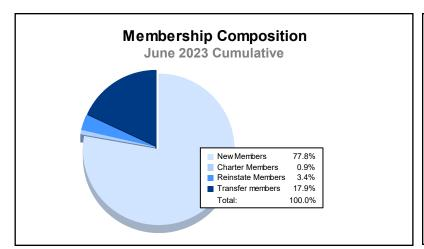
District 25 F

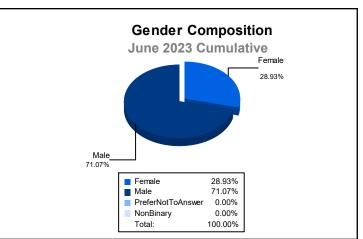
As of June 2023 Cumulative

Year	New Clubs	Dropped Clubs	Gain/ Loss Clubs	New Members	Charter Members	Reinstate Members	Transfer Members	Total Member Added	Total Members Dropped	Gain/ Loss Members
2018-2019	0	1	-1	126	0	10	6	142	176	-34
2019-2020	0	1	-1	82	11	12	5	110	151	-41
2020-2021	0	0	0	50	0	4	11	65	166	-101
2021-2022	0	3	-3	71	0	14	4	89	179	-90
2022-2023	0	3	-3	91	1	4	21	117	153	-36
Average	0	2	-2	84	2	9	9	105	165	-60









MBR0065 Page 2 of 2 5/10/2024 0:26:57PM